
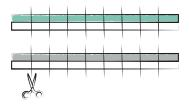


Size 67×73





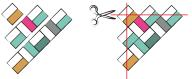


## = 🔲 = 🕕 =

## Materials List

1 colorful Jelly Roll 1 white Jelly Roll

- Make strip-sets by joining 1 colored and 1 white strip; make 40 strip-sets total.
- From these strip-sets cut 9 segments, each 4 1/2".
- Get a total of 360 units (you will only need 338).
- Lay out the quilt, placing all unints on point. Alternating 12 units, then 13 units until you have 25 rows.
- Sew the rows together on diagonal and join rows to a rectangle form.
- Trim quilt edges even 1/4" away from the blocks' matching points.
- Finished size of the top is 67 1/2" x 73 1/4".



## moda www.unitednotions.com